

John Paul Mulchay
Branch Manager, Guaranteed Rate
NMLS# 375868
9121 W Russell Road, 210 Las vegas, Nevada 89148

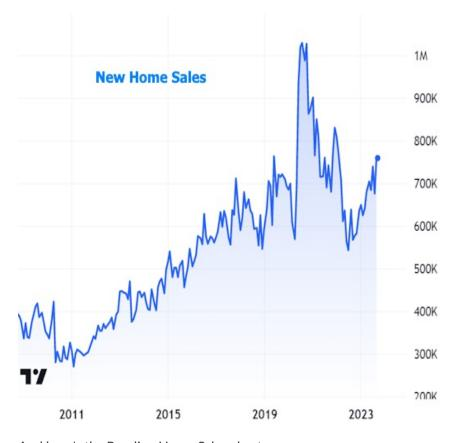
Office: 7022679443 Mobile: 7022679443 Fax: 7022679443 jp.mulchay@rate.com View My Website

Lots at Stake For Rates Next Week; Which Housing Report is Telling You The Truth?

This past week brought the release of two housing reports that track the pace of home sales each month and they told distinctly different stories. Which one is telling the truth?

The reports in question are New Residential Sales from the Census Bureau and Pending Home Sales from the National Association of Realtors. The former focuses on new construction while the pending sales data provides an early look at potential existing home sales based on contract activity.

We'll let the charts do the talking. Here's New Home Sales:



And here's the Pending Home Sales chart:

Market Data

	Price / Yield	Change
MBS UMBS 6.0	100.40	-0.15
MBS GNMA 6.0	100.78	+0.04
10 YR Treasury	4.4223	+0.0454
30 YR Treasury	4.5610	+0.0549
Driging as of E/17 E.EODM EST		

Recent Housing Data

		Value	Change
Mortgage Apps	May 15	198.1	+0.51%
Building Permits	Mar	1.46M	-3.95%
Housing Starts	Mar	1.32M	-13.15%
New Home Sales	Mar	693K	+4.68%
Pending Home Sales	Feb	75.6	+1.75%
Existing Home Sales	Feb	3.97M	-0.75%
Builder Confidence	Mar	51	+6.25%

© 2024 MBS Live, LLC. - This newsletter is a service of MarketNewsletters.com.

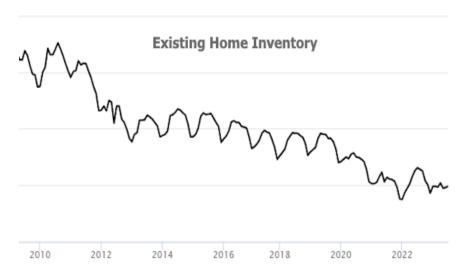
The interest rates provided in this newsletter are national averages from independent data sources. Rate/APR terms may differ from those listed above based on the creditworthiness of the borrower. All information provided "as is" for informational purposes only, not intended for trading purposes or financial advice.



Both charts convey post-covid volatility, but one says the housing market is stable and improving while the other says it's as bad as it's been in decades. How can two reports on home sales tell such different stories?

The answer is fairly simple: builders are actually building homes so there are actually new homes available to be sold. Moreover, builders are aggressively offering rate buydown incentives to ease the monthly payment sticker shock.

It's a different world for existing homes. Inventory is effectively non-existent. People are reluctant to sell as it often means giving up a very low rate and facing the prospect of buying a new home at drastically higher rates.

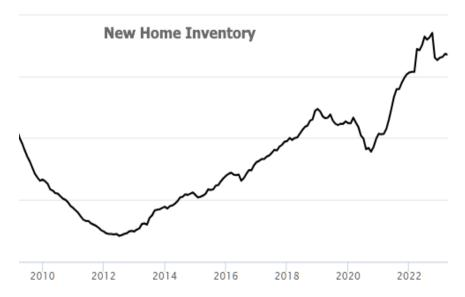


Here's New Home Inventory over the same time frame:

© 2024 MBS Live, LLC. - This newsletter is a service of MarketNewsletters.com.

The interest rates provided in this newsletter are national averages from independent data sources. Rate/APR terms may differ from those listed above based on the creditworthiness of the borrower. All information provided "as is" for informational purposes only, not intended for trading purposes or financial advice.

Read or subscribe to my newsletter online at: http://housingmarketweekly.com/jpmulchay



While it's clear that neither report is technically lying, we know you're thirsty for a verdict. We can at least conclude that gloomier message from the Pending/Existing Sales data is more on-message for the housing market due to the sheer size of that segment compared to New Homes.



The good news is that there will likely be a good measure of pent-up demand bubbling to the surface in waves whenever we finally see the interest rate environment improve.

So how about those rates?!

© 2024 MBS Live, LLC. - This newsletter is a service of MarketNewsletters.com.

The interest rates provided in this newsletter are national averages from independent data sources. Rate/APR terms may differ from those listed above based on the creditworthiness of the borrower. All information provided "as is" for informational purposes only, not intended for trading purposes or financial advice.

Read or subscribe to my newsletter online at: http://housingmarketweekly.com/jpmulchay



Ok, maybe that chart isn't so great, but look at it this way: the higher we go, the closer we are to the top. That may sound like a meaningless platitude, but there's a real kernel of logic behind it.

We know that the Fed hikes short term rates (which filter through to longer-term rates like mortgages) in order to crimp economic demand and bring prices lower. In that sense, higher rates do indeed bring about lower rates.

This is an interesting and important time for that thesis, as a matter of fact. In the past few weeks, the Fed has increasingly flagged the sharper rise in longer term rates as evidence that it doesn't need to hike short term rates anymore. The Fed has also said it is hearing talk of economic softening that's not yet showing up in the data.

This comes at a critical moment for a few reasons. First off, longer term rates actively bounced against an important ceiling over the past two weeks. The following chart shows it in terms of 10yr Treasury yields, the most commonly used benchmark for longer-term rates.



While the chart is labeled with 4.99, this is really about the big psychological impact of "5% Treasury Yields!" Some investors think that's an attractive entry point to buy bonds. Others simply think it's a big psychological level and thus time to get sideways before the next big dose of motivation arrives.

That brings us to the next few reasons for the critical timing. The next big dose of motivation stands a very good chance to be arriving in the coming week. Here's why:

- We'll get all of top tier economic data typically seen on the first week of any given month, including the exceptionally important jobs report on Friday.
- We'll hear from the Fed itself on Wednesday when the latest rate announcement comes out
- We'll see updated borrowing amounts from the U.S. Treasury for upcoming Treasury auctions (this informs rate momentum by changing the supply/demand equation).

The Fed is all but certain to leave rates unchanged on Wednesday. Moreover, given the abundance comments over the past two weeks, it might be hard for the statement or Powell's press conference to offer much by way of new ideas. Nonetheless, markets will be listening closely for more clues or confirmation about last week's ideas.

The data is of the utmost importance. If it does anything to confirm the anecdotal signs of economic softening mentioned last week, it could strongly reinforce recent rate ceilings. It's a double-edged sword, however, because if the data is strong enough, it could easily lead investors to explore 10yr yields in the 5% range. In that scenario, the average top tier mortgage rate would have a hard time staying out of the 8%+ range.

Subscribe to my newsletter online at: http://housingmarketweekly.com/jpmulchay

Recent Economic Data

Date	Event	Actual	Forecast	Prior
Tuesday, Oct 24				
9:45AM	Oct S&P Global Services PMI	50.9	49.8	50.1

Event Importance:

No Stars = Insignificant



 ★ Moderate



© 2024 MBS Live, LLC. - This newsletter is a service of MarketNewsletters.com.

The interest rates provided in this newsletter are national averages from independent data sources. Rate/APR terms may differ from those listed above based on the creditworthiness of the borrower. All information provided "as is" for informational purposes only, not intended for trading purposes or financial advice.

1	→ Very	Important
	,	

9:45AM	Date	Event	Actual	Forecast	Prior
7:00AM Oct/20 MBA Refi Index	9:45AM	Oct S&P Global Manuf. PMI	50	49.5	49.8
7:00AM Oct/20 MBA Purchase Index 127 129.8 10:00AM Sep New Home Sales (%) (%) 12:3% -8:7% 10:00AM Sep New Home Sales (ml) 0.759M 0.68M 0.675M	Wednesd	Wednesday, Oct 25			
10:00AM Sep New Home Sales (%) (%) 12:3% -8:7% 10:00AM Sep New Home Sales (ml) 0.759M 0.68M 0.675M 10:00AM Sep New Home Sales (ml) 0.759M 0.68M 0.675M 10:00AM Sep Wholesale inventories mm (%) 0% -0.1% 8:30AM Sep Durable goods (%) 4.7% 1.7% 0.2% 8:30AM Q3 GDP sales Final (%) 3.5% 4.5% 2.1% 8:30AM Q3 GDP (%) 4.9% 4.3% 2.1% 8:30AM Oct/21 Jobless Claims (k) 210K 208K 198K 10:00AM Sep Pending Home Sales (%) 1.1% -1.8% -7.1% Friday, Oct 27 8:30AM Sep Core PCE (m/m) (%) 0.3% 0.3% 0.3% 0.3% 0.1% 8:30AM Sep Core PCE Inflation (y/y) (%) 3.7% 3.7% 3.9% 10:00AM Oct Consumer Sentiment (ip) 63.8 63 68.1 10:00AM Oct Sentiment: 1y Inflation (%) 4.2% 3.8% 3.2% Tuesday, Oct 31 1.1% 1% 1% 1% 1% 9:00AM Aug Case Shiller Home Prices-20 y/y (%) 2.2% 1.6% 0.1% 9:00AM Aug FHFA Home Prices y/y (%) 5.6% 4.6% 9:45AM Oct Chicago PMI 44 45 44.1 Wednesday, Nov 01 8:15AM Oct ADP jobs (k) 113K 150K 89K 9:45AM Oct S&P Global Manuf. PMI 50 50 4.98 4.9 10:00AM Sep Construction spending (%) 0.4% 0.4% 0.5% 2:00PM Fed Interest Rate Decision 5.5% 5.5% 5.5% 5.5% 2:30PM Fed Press Conference Thursday, Nov 02 7:30AM Oct Chicage Pmi (%) 0.4% 0.4% 0.5% 2:30PM Fed Press Conference Thursday, Nov 02 7:30AM Oct Chicage Pmi (%) 0.4% 0.4% 0.5% 2:30PM Fed Press Conference Thursday, Nov 02 7:30AM Oct Challenger layoffs (k) 36.836K 47.457K 8:30AM Oct Challenger layoffs (k) 36.836K 47.457K 8:30AM Oct Challenger layoffs (k) 36.836K 47.457K 8:30AM Oct Challenger layoffs (k) 0.4% 0.4% 0.5% 0.2% 0.3% 0.2% Friday, Nov 03 8:30AM Oct Average earnings mm (%) 0.2% 0.3% 0.2% 0.2% 0.3% 0.2% 0.2% 0.3% 0.2% 0.2% 0.3% 0.2% 0.2% 0.3% 0.2% 0.2% 0.3% 0.2% 0.2% 0.3% 0.2% 0.2% 0.3% 0.2% 0.2% 0.3% 0.2% 0.2% 0.3% 0.2% 0.2% 0.2%	7:00AM	Oct/20 MBA Refi Index	354		347.6
10:00AM Sep New Home Sales (ml) 0.759M 0.68M 0.675M	7:00AM	Oct/20 MBA Purchase Index	127		129.8
Thursday, Oct 26 8:30AM Sep Wholesale inventories mm (%) 0% -0.1% 8:30AM Sep Durable goods (%) 4.7% 1.7% 0.2% 8:30AM Q3 GDP sales Final (%) 3.5% 4.5% 2.1% 8:30AM Q3 GDP (%) 4.9% 4.3% 2.1% 8:30AM Oct/21 Jobless Claims (k) 210K 208K 198K 10:00AM Sep Pending Home Sales (%) 1.1% -1.8% -7.1% Friday, Oct 27 8:30AM Sep Core PCE (m/m) (%) 0.3% 0.3% 0.1% 8:30AM Sep Core PCE Inflation (y/y) (%) 3.7% 3.7% 3.9% 10:00AM Oct Consumer Sentiment (ip) 63.8 63 68.1 10:00AM Oct Sentiment: 1y Inflation (%) 4.2% 3.8% 3.2% Tuesday, Oct 31 8:30AM Q3 Employment costs (%) 1.1% 1% 1% 1% 9:00AM Aug Case Shiller Home Prices-20 y/y (%) 2.2% 1.6% 0.1% 9:00AM Aug FHFA Home Prices y/y (%) 5.6% 4.6% 9:45AM Oct Chicago PMI 44 45 44.1 Wednesday, Nov 01 8:15AM Oct ADP jobs (k) 113K 150K 89K 9:45AM Oct S&P Global Manuf. PMI 50 50 49.8 10:00AM Sep USA JOLTS Job Openings 9.553M 9.25M 9.61M 10:00AM Sep Construction spending (%) 0.4% 0.4% 0.5% 2:30PM Fed Interest Rate Decision 5.5% 5.5% 5.5% 2:30PM Fed Press Conference Thursday, Nov 02 7:30AM Oct Challenger layoffs (k) 36.836K 47.457K 8:30AM Q3 Labor Costs Revised (%) -0.8% 0.7% 2.2% 10:00AM Sep Factory orders mm (%) 0.2% 0.3% 0.2% Friday, Nov 03 8:30AM Oct Average earnings mm (%) 0.2% 0.3% 0.2%	10:00AM	Sep New Home Sales (%) (%)	12.3%		-8.7%
8:30AM Sep Wholesale inventories mm (%) 0% -0.1% 8:30AM Sep Durable goods (%) 4.7% 1.7% 0.2% 8:30AM Q3 GDP sales Final (%) 3.5% 4.5% 2.1% 8:30AM Q3 GDP (%) 4.9% 4.3% 2.1% 8:30AM Oct/21 Jobless Claims (k) 210K 208K 198K 10:00AM Sep Pending Home Sales (%) 1.1% -1.8% -7.1% Friday, Oct 27 8:30AM Sep Core PCE (m/m) (%) 0.3% 0.3% 0.1% 8:30AM Sep Core PCE Inflation (y/y) (%) 3.7% 3.7% 3.9% 10:00AM Oct Consumer Sentiment (ip) 63.8 63 68.1 10:00AM Oct Sentiment: 1y Inflation (%) 4.2% 3.8% 3.2% Tuesday, Oct 31 8:30AM Q3 Employment costs (%) 1.1% 1% 1% 1% 9:00AM Aug Case Shiller Home Prices-20 y/y (%) 2.2% 1.6% 0.1% 9:00AM Aug FHFA Home Prices y/y (%) 5.6% 4.6% 9:45AM Oct Chicago PMI 44 45 44.1 Wednesday, Nov 01 8:15AM Oct ADP jobs (k) 113K 150K 89K 9:45AM Oct S&P Global Manuf. PMI 50 50 49.8 10:00AM Sep USA JOLTS Job Openings 9.553M 9.25M 9.61M 10:00AM Sep Construction spending (%) 0.4% 0.4% 0.5% 2:30PM Fed Interest Rate Decision 5.5% 5.5% 5.5% 2:30PM Fed Press Conference Thursday, Nov 02 7:30AM Oct Challenger layoffs (k) 36.836K 47.457K 8:30AM Q3 Labor Costs Revised (%) -0.8% 0.7% 2.2% Friday, Nov 03 8:30AM Oct Average earnings mm (%) 0.2% 0.3% 0.2%	10:00AM	Sep New Home Sales (ml)	0.759M	0.68M	0.675M
8:30AM Sep Durable goods (%) 4.7% 1.7% 0.2% 8:30AM Q3 GDP sales Final (%) 3.5% 4.5% 2.1% 8:30AM Q3 GDP (%) 4.9% 4.3% 2.1% 8:30AM Oct/21 Jobless Claims (k) 210K 208K 198K 10:00AM Sep Pending Home Sales (%) 1.1% -1.8% -7.1% Friday, Oct 27 8:30AM Sep Core PCE (m/m) (%) 0.3% 0.3% 0.1% 8:30AM Sep Core PCE Inflation (y/y) (%) 3.7% 3.7% 3.9% 10:00AM Oct Consumer Sentiment (ip) 63.8 63 68.1 10:00AM Oct Sentiment: 1y Inflation (%) 4.2% 3.8% 3.2% Tuesday, Oct 31 8:30AM Q3 Employment costs (%) 1.1% 1% 1% 1% 9:00AM Aug Case Shiller Home Prices -20 y/y (%) 2.2% 1.6% 0.1% 9:00AM Aug FHFA Home Prices y/y (%) 5.6% 4.6% 9:45AM Oct Chicago PMI 44 45 44.1 Wednesday, Nov 01 8:15AM Oct ADP jobs (k) 113K 150K 89K 9:45AM Oct Sep Global Manuf. PMI 50 50 49.8 10:00AM Sep USA JOLTS Job Openings 9.553M 9.25M 9.61M 10:00AM Sep Construction spending (%) 0.4% 0.4% 0.5% 2:30PM Fed Interest Rate Decision 5.5% 5.5% 5.5% 2:30PM Fed Press Conference Thursday, Nov 02 7:30AM Oct Challenger layoffs (k) 36.836K 47.457K 8:30AM Q3 Labor Costs Revised (%) -0.8% 0.7% 2.2% Friday, Nov 03 8:30AM Oct Average earnings mm (%) 0.2% 0.3% 0.2% Friday, Nov 03 8:30AM Oct Average earnings mm (%) 0.2% 0.3% 0.2%	Thursday	, Oct 26			
8:30AM Q3 GDP sales Final (%)	8:30AM	Sep Wholesale inventories mm (%)	0%		-0.1%
8:30AM Q3 GDP (%)	8:30AM	Sep Durable goods (%)	4.7%	1.7%	0.2%
8:30AM Oct/21 Jobless Claims (k) 210K 208K 198K 10:00AM Sep Pending Home Sales (%) 1.1% -1.8% -7.1% Friday, Oct 27 8:30AM Sep Core PCE (m/m) (%) 0.3% 0.3% 0.1% 8:30AM Sep Core PCE Inflation (y/y) (%) 3.7% 3.7% 3.9% 10:00AM Oct Consumer Sentiment (ip) 63.8 63 68.1 10:00AM Oct Sentiment: 1y Inflation (%) 4.2% 3.8% 3.2% Tuesday, Oct 31 8:30AM Q3 Employment costs (%) 1.1% 1% 1% 1% 9:00AM Aug Case Shiller Home Prices -20 y/y (%) 2.2% 1.6% 0.1% 9:00AM Aug FHFA Home Prices y/y (%) 5.6% 4.6% 9:45AM Oct Chicago PMI 44 45 44.1 Wednesday, Nov 01 8:15AM Oct ADP jobs (k) 113K 150K 89K 9:45AM Oct S&P Global Manuf. PMI 50 50 49.8 10:00AM Sep USA JOLTS Job Openings 9.553M 9.25M 9.61M 10:00AM Sep Construction spending (%) 0.4% 0.4% 0.5% 2:00PM Fed Interest Rate Decision 5.5% 5.5% 5.5% 2:30PM Fed Press Conference Thursday, Nov 02 7:30AM Oct Challenger layoffs (k) 36.836K 47.457K 8:30AM Q3 Labor Costs Revised (%) 0.8% 0.7% 2.2% 10:00AM Sep Factory orders mm (%) 0.2% 0.3% 0.2% Friday, Nov 03 8:30AM Oct Average earnings mm (%) 0.2% 0.3% 0.2%	8:30AM	Q3 GDP sales Final (%)	3.5%	4.5%	2.1%
10:00AM Sep Pending Home Sales (%) 1.1% -1.8% -7.1%	8:30AM	Q3 GDP (%)	4.9%	4.3%	2.1%
Friday, Oct 27 8:30AM Sep Core PCE (m/m) (%) 0.3% 0.3% 0.1% 8:30AM Sep Core PCE Inflation (y/y) (%) 3.7% 3.7% 3.9% 10:00AM Oct Consumer Sentiment (ip) 63.8 63 68.1 10:00AM Oct Sentiment: 1y Inflation (%) 4.2% 3.8% 3.2% Tuesday, Oct 31 8:30AM Q3 Employment costs (%) 1.1% 1% 1% 9:00AM Aug Case Shiller Home Prices -20 y/y (%) 2.2% 1.6% 0.1% 9:00AM Aug FHFA Home Prices y/y (%) 5.6% 4.6% 9:45AM Oct Chicago PMI 44 45 44.1 Wednesday, Nov 01 8:15AM Oct ADP jobs (k) 113K 150K 89K 9:45AM Oct S&P Global Manuf. PMI 50 50 49.8 10:00AM Sep USA JOLTS Job Openings 9:553M 9.25M 9.61M 10:00AM Sep Construction spending (%) 0.4% 0.4% 0.5% 2:30PM <	8:30AM	Oct/21 Jobless Claims (k)	210K	208K	198K
8:30AM Sep Core PCE (m/m) (%) 0.3% 0.3% 0.1% 8:30AM Sep Core PCE Inflation (y/y) (%) 3.7% 3.7% 3.9% 10:00AM Oct Consumer Sentiment (ip) 63.8 63 68.1 10:00AM Oct Sentiment: 1y Inflation (%) 4.2% 3.8% 3.2% Tuesday, Oct 31 8:30AM Q3 Employment costs (%) 1.1% 1% 1% 1% 9:00AM Aug Case Shiller Home Prices-20 y/y (%) 2.2% 1.6% 0.1% 9:45AM Oct Chicago PMI 44 45 44.1 Wednesday, Nov 01 8:15AM Oct ADP jobs (k) 113K 150K 89K 9:45AM Oct S&P Global Manuf. PMI 50 50 49.8 10:00AM Oct ISM Manufacturing PMI 46.7 49 49 10:00AM Sep USA JOLTS Job Openings 9.553M 9.25M 9.61M 10:00AM Sep Construction spending (%) 0.4% 0.4% 0.5% 2:30PM Fed Interest Rate Decision 5.5% 5.5% 5.5% 5.5% 2:30PM Fed Press Conference Thursday, Nov 02 7:30AM Oct Challenger layoffs (k) 36.836K 47.457K 8:30AM Oct/28 Jobless Claims (k) 217K 210K 210K 8:30AM Q3 Labor Costs Revised (%) -0.8% 0.7% 2.2% 10:00AM Sep Factory orders mm (%) 2.8% 2.4% 1.2% Friday, Nov 03 8:30AM Oct Average earnings mm (%) 0.2% 0.3% 0.2%	10:00AM	Sep Pending Home Sales (%)	1.1%	-1.8%	-7.1%
8:30AM Sep Core PCE Inflation (y/y) (%) 3.7% 3.7% 3.9% 10:00AM Oct Consumer Sentiment (ip) 63.8 63 68.1 10:00AM Oct Sentiment: 1y Inflation (%) 4.2% 3.8% 3.2% Tuesday, Oct 31 8:30AM Q3 Employment costs (%) 1.1% 1% 1% 1% 9:00AM Aug Case Shiller Home Prices-20 y/y (%) 2.2% 1.6% 0.1% 9:45AM Oct Chicago PMI 44 45 44.1 Wednesday, Nov 01 8:15AM Oct ADP jobs (k) 113K 150K 89K 9:45AM Oct S&P Global Manuf. PMI 50 50 49.8 10:00AM Sep USA JOLTS Job Openings 9.553M 9.25M 9.61M 10:00AM Sep USA JOLTS Job Openings 9.553M 9.25M 9.61M 10:00AM Sep Construction spending (%) 0.4% 0.4% 0.5% 2:30PM Fed Interest Rate Decision 5.5% 5.5% 5.5% 2:30PM Fed Press Conference Thursday, Nov 02 7:30AM Oct Challenger layoffs (k) 36.836K 47.457K 8:30AM Oct/28 Jobless Claims (k) 217K 210K 210K 8:30AM Q3 Labor Costs Revised (%) -0.8% 0.7% 2.2% 10:00AM Sep Factory orders mm (%) 0.2% 0.3% 0.2% Friday, Nov 03 8:30AM Oct Average earnings mm (%) 0.2% 0.3% 0.2%	Friday, O	ct 27			
10:00AM Oct Consumer Sentiment (ip) 63.8 63 68.1 10:00AM Oct Sentiment: 1y Inflation (%) 4.2% 3.8% 3.2% Tuesday, Oct 31 8:30AM Q3 Employment costs (%) 1.1% 1% 1% 9:00AM Aug Case Shiller Home Prices -20 y/y (%) 2.2% 1.6% 0.1% 9:00AM Aug FHFA Home Prices y/y (%) 5.6% 4.6% 9:45AM Oct Chicago PMI 44 45 44.1 Wednesday, Nov 01 8:15AM Oct ADP jobs (k) 113K 150K 89K 9:45AM Oct ADP jobs (k) 113K 150K 89K 9:45AM Oct JSM Manufacturing PMI 50 50 49.8 10:00AM Oct ISM Manufacturing PMI 46.7 49 49 10:00AM Sep USA JOLTS Job Openings 9.553M 9.25M 9.61M 10:00AM Sep Construction spending (%) 0.4% 0.4% 0.5% 2:30PM Fed Interest Rate Decision 5.5% 5.5%	8:30AM	Sep Core PCE (m/m) (%)	0.3%	0.3%	0.1%
10:00AM Oct Sentiment: 1y Inflation (%) 4.2% 3.8% 3.2% Tuesday, Oct 31 8:30AM Q3 Employment costs (%) 1.1% 1% 1% 9:00AM Aug Case Shiller Home Prices-20 y/y (%) 2.2% 1.6% 0.1% 9:00AM Aug FHFA Home Prices y/y (%) 5.6% 4.6% 9:45AM Oct Chicago PMI 44 45 44.1 Wednesday, Nov 01 8:15AM Oct ADP jobs (k) 113K 150K 89K 9:45AM Oct S&P Global Manuf. PMI 50 50 49.8 10:00AM Oct ISM Manufacturing PMI 46.7 49 49 10:00AM Sep USA JOLTS Job Openings 9.553M 9.25M 9.61M 10:00AM Sep Construction spending (%) 0.4% 0.4% 0.5% 2:00PM Fed Interest Rate Decision 5.5% 5.5% 5.5% 2:30PM Fed Press Conference Thursday, Nov 02 36.836K 47.457K 8:30AM Oct Challenger layoffs (k) 36.836K <td>8:30AM</td> <td>Sep Core PCE Inflation (y/y) (%)</td> <td>3.7%</td> <td>3.7%</td> <td>3.9%</td>	8:30AM	Sep Core PCE Inflation (y/y) (%)	3.7%	3.7%	3.9%
Tuesday, Oct 31 8:30AM Q3 Employment costs (%) 1.1% 1% 1% 9:00AM Aug Case Shiller Home Prices -20 y/y (%) 2.2% 1.6% 0.1% 9:00AM Aug FHFA Home Prices y/y (%) 5.6% 4.6% 9:45AM Oct Chicago PMI 44 45 44.1 Wednesday, Nov 01 8:15AM Oct ADP jobs (k) 113K 150K 89K 9:45AM Oct S&P Global Manuf. PMI 50 50 49.8 10:00AM Oct ISM Manufacturing PMI 46.7 49 49 10:00AM Sep USA JOLTS Job Openings 9.553M 9.25M 9.61M 10:00AM Sep Construction spending (%) 0.4% 0.5% 2:00PM Fed Interest Rate Decision 5.5% 5.5% 2:30PM Fed Press Conference Thursday, Nov 02 7:30AM Oct Challenger layoffs (k) 36.836K 47.457K 8:30AM Q3 Labor Costs Revised (%) -0.8% 0.7% 2.2% 10:00AM </td <td>10:00AM</td> <td>Oct Consumer Sentiment (ip)</td> <td>63.8</td> <td>63</td> <td>68.1</td>	10:00AM	Oct Consumer Sentiment (ip)	63.8	63	68.1
8:30AM Q3 Employment costs (%) 1.1% 1% 1% 9:00AM Aug Case Shiller Home Prices -20 y/y (%) 2.2% 1.6% 0.1% 9:00AM Aug FHFA Home Prices y/y (%) 5.6% 4.6% 9:45AM Oct Chicago PMI 44 45 44.1 Wednesday, Nov 01 8:15AM Oct ADP jobs (k) 113K 150K 89K 9:45AM Oct S&P Global Manuf. PMI 50 50 49.8 10:00AM Oct ISM Manufacturing PMI 46.7 49 49 10:00AM Sep USA JOLTS Job Openings 9.553M 9.25M 9.61M 10:00AM Sep Construction spending (%) 0.4% 0.4% 0.5% 2:00PM Fed Interest Rate Decision 5.5% 5.5% 5.5% 2:30PM Fed Press Conference 7:30AM Oct Challenger layoffs (k) 36.836K 47.457K 8:30AM Oct Z8 Jobless Claims (k) 217K 210K 210K 8:30AM Q3 Labor Costs Revised (%) -0.8% 0.7% 2.2% 10:00AM Sep Factory orders mm (%) 2.8% 2	10:00AM	Oct Sentiment: 1y Inflation (%)	4.2%	3.8%	3.2%
9:00AM Aug Case Shiller Home Prices-20 y/y (%) 2.2% 1.6% 0.1% 9:00AM Aug FHFA Home Prices y/y (%) 5.6% 4.6% 9:45AM Oct Chicago PMI 44 45 44.1 Wednesday, Nov 01 8:15AM Oct ADP jobs (k) 113K 150K 89K 9:45AM Oct S&P Global Manuf. PMI 50 50 49.8 10:00AM Oct ISM Manufacturing PMI 46.7 49 49 10:00AM Sep USA JOLTS Job Openings 9.553M 9.25M 9.61M 10:00AM Sep Construction spending (%) 0.4% 0.4% 0.5% 2:00PM Fed Interest Rate Decision 5.5% 5.5% 5.5% 2:30PM Fed Press Conference Thursday, Nov 02 7:30AM Oct Challenger layoffs (k) 36.836K 47.457K 8:30AM Oct Costs Revised (%) -0.8% 0.7% 2.2% 10:00AM Sep Factory orders mm (%) 2.8% 2.4% 1.2% Friday, Nov 03 8:30AM Oct Average earnings mm (%) 0.2% <t< td=""><td>Tuesday,</td><td>Oct 31</td><td>'</td><td></td><td></td></t<>	Tuesday,	Oct 31	'		
9:00AM Aug FHFA Home Prices y/y (%) 9:45AM Oct Chicago PMI 44 45 44.1 Wednesday, Nov 01 8:15AM Oct ADP jobs (k) 9:45AM Oct S&P Global Manuf. PMI 10:00AM Oct ISM Manufacturing PMI 10:00AM Sep USA JOLTS Job Openings 10:00AM Sep Construction spending (%) 2:00PM Fed Interest Rate Decision 2:30PM Fed Press Conference Thursday, Nov 02 7:30AM Oct Challenger layoffs (k) 8:30AM Oct/28 Jobless Claims (k) 8:30AM Q3 Labor Costs Revised (%) 10:00AM Sep Factory orders mm (%) 2:8% 2.4% 1.2% Friday, Nov 03 8:30AM Oct Average earnings mm (%) 0.2% 0.3% 0.2%	8:30AM	Q3 Employment costs (%)	1.1%	1%	1%
9:45AM Oct Chicago PMI 44 45 44.1 Wednesday, Nov 01 8:15AM Oct ADP jobs (k) 113K 150K 89K 9:45AM Oct S&P Global Manuf. PMI 50 50 49.8 10:00AM Oct ISM Manufacturing PMI 46.7 49 49 10:00AM Sep USA JOLTS Job Openings 9.553M 9.25M 9.61M 10:00AM Sep Construction spending (%) 0.4% 0.4% 0.5% 2:00PM Fed Interest Rate Decision 5.5% 5.5% 5.5% 2:30PM Fed Press Conference Thursday, Nov 02 7:30AM Oct Challenger layoffs (k) 36.836K 47.457K 8:30AM Oct Challenger layoffs (k) 217K 210K 210K 8:30AM Q3 Labor Costs Revised (%) -0.8% 0.7% 2.2% 10:00AM Sep Factory orders mm (%) 2.8% 2.4% 1.2% Friday, Nov 03 8:30AM Oct Average earnings mm (%) 0.2% 0.3% 0.2%	9:00AM	Aug Case Shiller Home Prices-20 y/y (%)	2.2%	1.6%	0.1%
Wednesday, Nov 01 8:15AM Oct ADP jobs (k) 113K 150K 89K 9:45AM Oct S&P Global Manuf. PMI 50 50 49.8 10:00AM Oct ISM Manufacturing PMI 46.7 49 49 10:00AM Sep USA JOLTS Job Openings 9.553M 9.25M 9.61M 10:00AM Sep Construction spending (%) 0.4% 0.4% 0.5% 2:00PM Fed Interest Rate Decision 5.5% 5.5% 5.5% 2:30PM Fed Press Conference Thursday, Nov 02 47.457K 8:30AM Oct Challenger layoffs (k) 36.836K 47.457K 8:30AM Oct/28 Jobless Claims (k) 217K 210K 210K 8:30AM Q3 Labor Costs Revised (%) -0.8% 0.7% 2.2% 10:00AM Sep Factory orders mm (%) 2.8% 2.4% 1.2% Friday, Nov 03 8:30AM Oct Average earnings mm (%) 0.2% 0.3% 0.2%	9:00AM	Aug FHFA Home Prices y/y (%)	5.6%		4.6%
8:15AM Oct ADP jobs (k) 113K 150K 89K 9:45AM Oct S&P Global Manuf. PMI 50 50 49.8 10:00AM Oct ISM Manufacturing PMI 46.7 49 49 10:00AM Sep USA JOLTS Job Openings 9.553M 9.25M 9.61M 10:00AM Sep Construction spending (%) 0.4% 0.4% 0.5% 2:00PM Fed Interest Rate Decision 5.5% 5.5% 5.5% 2:30PM Fed Press Conference Thursday, Nov 02 7:30AM Oct Challenger layoffs (k) 36.836K 47.457K 8:30AM Oct/28 Jobless Claims (k) 217K 210K 210K 8:30AM Q3 Labor Costs Revised (%) -0.8% 0.7% 2.2% 10:00AM Sep Factory orders mm (%) 2.8% 2.4% 1.2% Friday, Nov 03 8:30AM Oct Average earnings mm (%) 0.2% 0.3% 0.2%	9:45AM	Oct Chicago PMI	44	45	44.1
9:45AM Oct S&P Global Manuf. PMI 50 50 49.8 10:00AM Oct ISM Manufacturing PMI 46.7 49 49 10:00AM Sep USA JOLTS Job Openings 9.553M 9.25M 9.61M 10:00AM Sep Construction spending (%) 0.4% 0.4% 0.5% 2:00PM Fed Interest Rate Decision 5.5% 5.5% 5.5% 2:30PM Fed Press Conference *** *** 47.457K 8:30AM Oct Challenger layoffs (k) 36.836K 47.457K 47.457K 8:30AM Oct/28 Jobless Claims (k) 217K 210K 210K 8:30AM Q3 Labor Costs Revised (%) -0.8% 0.7% 2.2% 10:00AM Sep Factory orders mm (%) 2.8% 2.4% 1.2% Friday, Nov 03 8:30AM Oct Average earnings mm (%) 0.2% 0.3% 0.2%	Wednesd	ay, Nov 01			
10:00AM Oct ISM Manufacturing PMI 46.7 49 49 10:00AM Sep USA JOLTS Job Openings 9.553M 9.25M 9.61M 10:00AM Sep Construction spending (%) 0.4% 0.4% 0.5% 2:00PM Fed Interest Rate Decision 5.5% 5.5% 5.5% 2:30PM Fed Press Conference	8:15AM	Oct ADP jobs (k)	113K	150K	89K
10:00AM Sep USA JOLTS Job Openings 9.553M 9.25M 9.61M 10:00AM Sep Construction spending (%) 0.4% 0.4% 0.5% 2:00PM Fed Interest Rate Decision 5.5% 5.5% 5.5% 2:30PM Fed Press Conference	9:45AM	Oct S&P Global Manuf. PMI	50	50	49.8
10:00AM Sep Construction spending (%) 0.4% 0.4% 0.5% 2:00PM Fed Interest Rate Decision 5.5% 5.5% 5.5% 2:30PM Fed Press Conference	10:00AM	Oct ISM Manufacturing PMI	46.7	49	49
2:00PM Fed Interest Rate Decision 5.5% 5.5% 2:30PM Fed Press Conference Thursday, Nov 02 7:30AM Oct Challenger layoffs (k) 36.836K 47.457K 8:30AM Oct/28 Jobless Claims (k) 217K 210K 210K 8:30AM Q3 Labor Costs Revised (%) -0.8% 0.7% 2.2% 10:00AM Sep Factory orders mm (%) 2.8% 2.4% 1.2% Friday, Nov 03 8:30AM Oct Average earnings mm (%) 0.2% 0.3% 0.2%	10:00AM	Sep USA JOLTS Job Openings	9.553M	9.25M	9.61M
2:30PM Fed Press Conference Thursday, Nov 02 7:30AM Oct Challenger layoffs (k) 36.836K 47.457K 8:30AM Oct/28 Jobless Claims (k) 217K 210K 210K 8:30AM Q3 Labor Costs Revised (%) -0.8% 0.7% 2.2% 10:00AM Sep Factory orders mm (%) 2.8% 2.4% 1.2% Friday, Nov 03 8:30AM Oct Average earnings mm (%) 0.2% 0.3% 0.2%	10:00AM	Sep Construction spending (%)	0.4%	0.4%	0.5%
Thursday, Nov 02 7:30AM Oct Challenger layoffs (k) 36.836K 47.457K 8:30AM Oct/28 Jobless Claims (k) 217K 210K 210K 8:30AM Q3 Labor Costs Revised (%) -0.8% 0.7% 2.2% 10:00AM Sep Factory orders mm (%) 2.8% 2.4% 1.2% Friday, Nov 03 8:30AM Oct Average earnings mm (%) 0.2% 0.3% 0.2%	2:00PM	Fed Interest Rate Decision	5.5%	5.5%	5.5%
7:30AM Oct Challenger layoffs (k) 36.836K 47.457K 8:30AM Oct/28 Jobless Claims (k) 217K 210K 210K 8:30AM Q3 Labor Costs Revised (%) -0.8% 0.7% 2.2% 10:00AM Sep Factory orders mm (%) 2.8% 2.4% 1.2% Friday, Nov 03 8:30AM Oct Average earnings mm (%) 0.2% 0.3% 0.2%	2:30PM	Fed Press Conference			
8:30AM Oct/28 Jobless Claims (k) 217K 210K 210K 8:30AM Q3 Labor Costs Revised (%) -0.8% 0.7% 2.2% 10:00AM Sep Factory orders mm (%) 2.8% 2.4% 1.2% Friday, Nov 03 8:30AM Oct Average earnings mm (%) 0.2% 0.3% 0.2%	Thursday, Nov 02				
8:30AM Q3 Labor Costs Revised (%) -0.8% 0.7% 2.2% 10:00AM Sep Factory orders mm (%) 2.8% 2.4% 1.2% Friday, Nov 03 8:30AM Oct Average earnings mm (%) 0.2% 0.3% 0.2%	7:30AM	Oct Challenger layoffs (k)	36.836K		47.457K
10:00AM Sep Factory orders mm (%) 2.8% 2.4% 1.2% Friday, Nov 03 8:30AM Oct Average earnings mm (%) 0.2% 0.3% 0.2%	8:30AM	Oct/28 Jobless Claims (k)	217K	210K	210K
Friday, Nov 03 8:30AM Oct Average earnings mm (%) 0.2% 0.3% 0.2%	8:30AM	Q3 Labor Costs Revised (%)	-0.8%	0.7%	2.2%
8:30AM Oct Average earnings mm (%) 0.2% 0.3% 0.2%	10:00AM	Sep Factory orders mm (%)	2.8%	2.4%	1.2%
	Friday, Nov 03				
8:30AM Oct Non Farm Payrolls 150K 180K 336K	8:30AM	Oct Average earnings mm (%)	0.2%	0.3%	0.2%
	8:30AM	Oct Non Farm Payrolls	150K	180K	336K

 $\ \odot$ 2024 MBS Live, LLC. - This newsletter is a service of $\ \underline{\mathsf{MarketNewsletters.com.}}$

The interest rates provided in this newsletter are national averages from independent data sources. Rate/APR terms may differ from those listed above based on the creditworthiness of the borrower. All information provided "as is" for informational purposes only, not intended for trading purposes or financial advice.

Date	Event	Actual	Forecast	Prior
8:30AM	Oct Unemployment rate mm (%)	3.9%	3.8%	3.8%
9:45AM	Oct S&P Global Services PMI	50.6	50.9	50.1
10:00AM	Oct ISM N-Mfg PMI	51.8	53	53.6

Experience and Service

I absolutely love seeing the faces of new homeowners when they have their keys handed to them for the first time! Helping people achieve their dream of homeownership drives me to be my best every day. Honesty and transparency from day one through closing provide the foundation for client trust. I pride myself on providing my clients with the knowledge, experience, and creativity to make informed decisions when buying a home or an investment property.

My clients continually reward me with referrals citing customer service and comfort with the process. By ensuring my clients understand their decisions rather than simply 'do as I say,' they feel empowered and confident each step of the way. I believe in clients-for-life and that begins with the first phone call, reinforced by a successful transaction, and solidified with service after sale.

Currently licensed in Nevada and Arizona, I have been successfully financing residential real estate throughout the USA for the past 15 years using FHA, VA, Conventional, as well as Portfolio funds. Call now to get started!

John Paul Mulchay

